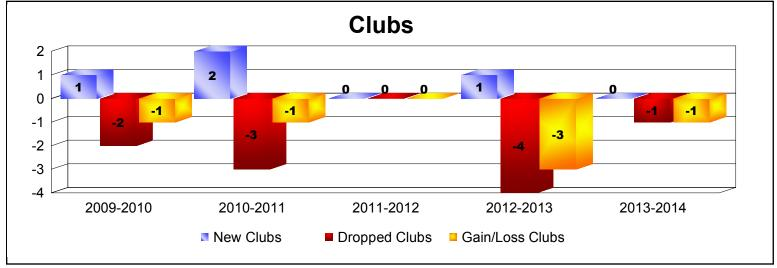
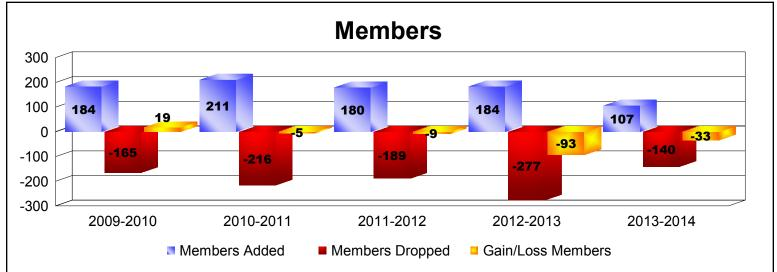
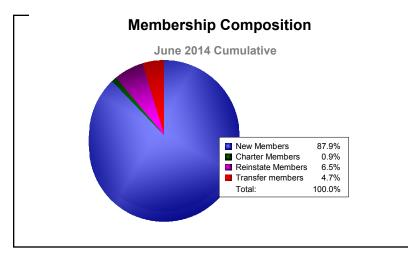
District 13 F

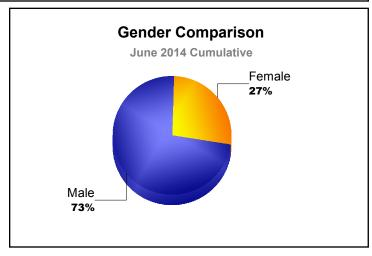
As of June 2014 Cumulative

Year	New Clubs	Dropped Clubs	Gain/ Loss Clubs	New Members	Charter Members	Reinstate Members	Transfer Members	Total Member Added	Total Members Dropped	Gain/ Loss Members
2009-2010	1	-2	-1	138	32	1	13	184	-165	19
2010-2011	2	-3	-1	112	80	9	10	211	-216	-5
2011-2012	0	0	0	167	0	4	9	180	-189	-9
2012-2013	1	-4	-3	111	29	14	30	184	-277	-93
2013-2014	0	-1	-1	94	1	7	5	107	-140	-33
Average	1	-2	-1	124	28	7	13	173	-197	-24









MBR0065 Page 1 of 1 9/2/2014 12:28:31PM